# Food Act 2008 (WA) Enforcement Agency Reporting 1 July 2017 to 30 June 2018

This document contains a summary of the reports from enforcement agencies on the performance of food regulatory functions for the period 1 July 2017 to 30 June 2018

# **Prepared by the Department of Health**

Contact the Environmental Health Directorate:

Address PO Box 8172

PERTH BUSINESS CENTRE WA 6849

Email foodsafety@health.wa.gov.au

Phone +61 (08) 9222 2000

Website <u>www.health.wa.gov.au</u>

## **Acknowledgements**

The following agencies contributed to this report:

## **Cities**

Albany, Armadale, Bayswater, Belmont, Bunbury, Busselton, Canning, Cockburn, Fremantle, Gosnells, Greater Geraldton, Joondalup, Kalamunda, Kalgoorlie-Boulder, Karratha, Kwinana, Mandurah, Melville, Nedlands, Perth, Rockingham, South Perth, Stirling, Subiaco, Swan, Vincent and Wanneroo.

## **Shires**

Ashburton, Augusta-Margaret River, Beverley, Boddington, Boyup Brook, Bridgetown-Greenbushes, Brookton, Broome, Broomehill-Tambellup, Bruce Rock, Capel, Carnamah, Carnarvon, Chapman Valley, Chittering, Collie, Coorow, Corrigin, Cuballing, Cue, Cunderdin, Dalwallinu, Dandaragan, Dardanup, Denmark, Derby-West Kimberley, Donnybrook-Balingup, Dowerin, Dumbleyung, Dundas, East Pilbara, Esperance, Exmouth, Gingin, Gnowangerup, Goomalling, Halls Creek, Harvey, Irwin, Jerramungup, Katanning, Kellerberrin, Kojonup, Kondinin, Koorda, Kulin, Lake Grace, Laverton, Leonora, Manjimup, Meekatharra, Menzies, Merredin, Mingenew, Moora, Morawa, Mt Magnet, Mt Marshall, Mukinbudin, Mundaring, Murchison, Murray, Nannup, Narembeen, Narrogin, Ngaanyatjarraku, Northam, Northampton, Nungarin, Peppermint Grove, Perenjori, Pingelly, Plantagenet, Quairading, Ravensthorpe, Sandstone, Serpentine-Jarrahdale, Shark Bay, Tammin, Three Springs, Toodyay, Trayning, Upper Gascoyne, Victoria Plains, Wagin, Wandering, Waroona, West Arthur, Westonia, Wickepin, Williams, Wiluna, Wongan-Ballidu, Woodanilling, Wyalkatchem, Wyndham/East Kimberley, Yalgoo, Yilgarn and York.

## **Towns**

Bassendean, Cambridge, Claremont, Cottesloe, East Fremantle, Mosman Park, Port Hedland and Victoria Park.

## **Department of Health**

**Environmental Health Directorate** 

# **Contents**

Acknowledgements	2
Abbreviations, acronyms, initialisms and definitions	4
Introduction	5
Key reporting areas and findings	5
Food Act authorised officers	5
Registration and assessment of food businesses	5
Food Act compliance and enforcement activities	7
Regulatory food safety auditing	7
Primary production and processing standards	7
Food safety education and training	8
Key highlights of enforcement agencies	9
Conclusion	10
Appendices	11
Appendix 1: Map of WA metropolitan health regions	11
Appendix 2: Map of WA country health regions	12
Appendix 3: Enforcement agencies by health region	13
Appendix 4: Food Act Section 121 reporting questions 2017/18	14
Appendix 5: Summary of results from enforcement agencies on Food Act activities for 1 July 2017 to 30 June 2018	17

## Abbreviations, acronyms, initialisms and definitions

Authorised officer means a person appointed under Part 10 Division 3 of the

Food Act

CEO Chief Executive Officer (Director General) of the

Department of Health

Code Australia New Zealand Food Standards Code

Country health region means the Goldfields, Great Southern, Kimberley, Midwest,

Pilbara, South West and Wheatbelt health regions

Enforcement means the use of regulatory options to achieve compliance

Enforcement agency the CEO of Department of Health or local government

Food Act Food Act 2008 (WA)

Food business means a business, enterprise or activity that involves the

handling of food intended for sale or the sale of food

Food Regulations Food Regulations 2009 (WA)

FSMS food safety management statement

FTE full-time equivalent

Metropolitan health region means the East, North and South Metropolitan health

regions

PPP Primary Production and Processing

WA Western Australia

## Introduction

Section 121 of the *Food Act 2008* (WA) (Food Act) requires enforcement agencies to report to the Chief Executive Officer (CEO) of the Department of Health on the performance of functions under the Food Act. The CEO of the Department of Health has requested enforcement agencies to report annually. A report on the performance by enforcement agencies (including the CEO) of functions under the Food Act is produced by the Department of Health annually. Every three years a comprehensive report is produced with analysis of the information received from enforcement agencies over the three year period. In the interim years a summary of the reports from enforcement agencies is released. This document is a summary of the reports from enforcement agencies on the performance of food regulatory functions for the period 1 July 2017 to 30 June 2018.

In Western Australia (WA) there are 138 enforcement agencies consisting of 137 local government agencies and the Department of Health. Of the 138 enforcement agencies, 135 reported to the Department of Health for the 2017/18 reporting period. Enforcement agencies reported on seven key reporting areas: Food Act authorised officers, registration and assessment of food businesses, compliance and enforcement activities, regulatory food safety auditing, primary production and processing standards, food safety education and training, and highlights.

## Key reporting areas and findings

## Food Act authorised officers

Authorised officers are appointed by enforcement agencies to perform regulatory functions under the Food Act, including powers to enter and inspect food premises and undertake enforcement action. In 2017/18 enforcement agencies reported that there were a total of 291.71 fulltime equivalent (FTE) authorised officers. In addition there were 48.85 FTE persons that assist with the discharge of duties of authorised officers. The number of authorised officers per enforcement agency ranged from 12.9 to 0.002 FTE.

Enforcement agencies appoint authorised officers under Part 10 Division 3 of the Food Act, having regard to the guidelines issued by the CEO and if they consider the person has appropriate qualifications and experience to perform the functions of an authorised officer. Enforcement agencies reported that 325 authorised officers had an environmental health degree, and 53 had 'other' qualifications. Other qualifications of authorised officers included qualifications in food science, food technology, public health, health surveying, and population health. There were 47 authorised officers that had audit competencies. The number of authorised officers with environmental health or other qualifications is greater than the number of FTE authorised officers due to sharing of authorised officers between enforcement agencies.

Authorised officer – meat inspectors are appointed by enforcement agencies to carry out the ante-mortem and post-mortem inspection of animals and carcases as required by Regulation 21 of the Food Regulations 2009 (Food Regulations). Enforcement agencies reported a total of 19.05 FTE meat inspectors in 2017/18.

Recruitment difficulties were experienced by 14 enforcement agencies (10.4% of the 135 enforcement agencies that reported). The majority of these enforcement agencies (10) were in country health regions.

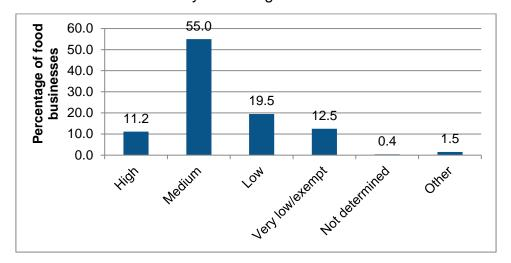
## Registration and assessment of food businesses

Under Part 9 of the Food Act, food businesses must either register or notify with the appropriate enforcement agency. There were a total of 23 989 food businesses either registered or notified

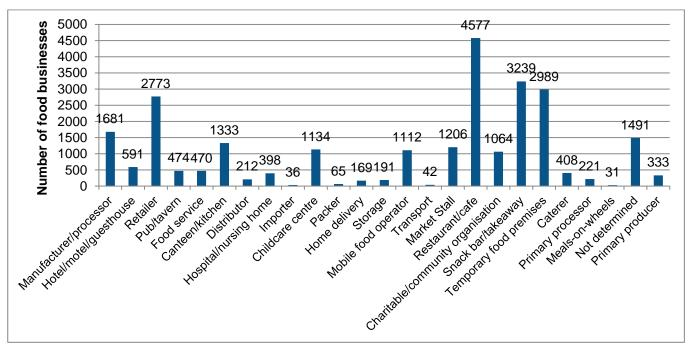
under the Food Act with the enforcement agencies that reported in 2017/18. The number of food businesses per enforcement agency ranged from 2 to 1415 food businesses.

Enforcement agencies reported that a total of 31 640 onsite compliance assessments were conducted of food businesses during the reporting period. The average number of onsite assessments per food business during the year was 1.3. There was an average of 1 assessment per food business in county health regions, and an average of 1.5 assessments per food business in metropolitan health regions during 2017/18. Frequency of compliance assessments will however vary depending on the risk rating of the food business. Enforcement agencies are encouraged to adopt a risk based approach to assessment frequency whereby the greater the risk of the food business the greater the assessment frequency.

Enforcement agencies may undertake risk profiling and categorisation of food businesses to assist in determining the frequency and type of assessment of food businesses. Of the enforcement agencies that reported, 99.3% had undertaken risk profiling of food businesses. The risk rating was reported for 23 840 food businesses. The following chart gives the percentage of these food businesses by risk rating.



Information on the principal type of activity of food businesses was provided by all enforcement agencies that reported. The following chart gives the number of food businesses by principal type of activity.



## Food Act compliance and enforcement activities

Enforcement agencies may adopt a compliance and enforcement policy to aid consistent application of enforcement provisions. There were 46 enforcement agencies with a compliance and enforcement policy in place, which is 34% of the enforcement agencies that reported.

There are a number of compliance and enforcement tools available under the food legislation including improvement notices, infringement notices, prohibition orders, seizure powers, and legal action through the courts. The following is a summary of the number of enforcement options taken during 2017/18 and the outcome of that enforcement action:

- 27 prosecutions were instigated, 13 were successful, 0 were unsuccessful and 17 were ongoing.
- 7 seizures were performed.
- 1237 improvement notices were served, 899 were complied with, 252 were not complied with and 327 were ongoing.
- 385 infringement notices were served, 275 were paid, 5 were referred to court, 34 were withdrawn and 60 were ongoing.
- 34 prohibition orders were served, 29 were complied with, 1 was not complied with, 0 were referred to the State Administrative Tribunal and 3 were ongoing.

Due to anomalies in the data reported by some enforcement agencies, the number of enforcement action outcomes does not always equal the number of enforcement options taken.

## Regulatory food safety auditing

Food businesses that are required to comply with Standard 3.3.1- Food Safety Programs for Food Service to Vulnerable Persons of the Australia New Zealand Food Standards Code (the Code) must implement a documented food safety program and are subject to regulatory food safety audits under Part 8 – Auditing of the Food Act. Enforcement agencies have a role to verify that food safety programs are substantially compliant with the requirements of the Code, after which food businesses must commence being audited.

Enforcement agencies reported a total of 955 food businesses captured by Standard 3.3.1 of the Code. Of these food businesses 798 (83.6%) had a food safety program that had been verified by the enforcement agency, and 689 (72.1%) had commenced regulatory food safety auditing. During 2017/18 there were 963 regulatory food safety audits conducted, of which 43 led to compliance and enforcement action.

Anomalies were detected in 17 enforcement agency's data for regulatory food safety auditing indicating a possible reporting mistake, misunderstanding of the questions or not implementing the regulatory requirements. The Department of Health is following-up directly with these enforcement agencies and providing guidance as required.

## Primary production and processing standards

Standard 4.2.2 – Primary Production and Processing Standard for Poultry Meat (Standard 4.2.2), Standard 4.2.5 – Primary Production and Processing Standard for Eggs and Egg Product (Standard 4.2.5) and Standard 4.2.6 – Production and Processing Standard for Seed Sprouts (Standard 4.2.6) were developed to strengthen food safety and traceability throughout the food supply chain. Food businesses captured by these Standards are required to register under the Food Act and operate according to a food safety management statement (FSMS). Enforcement agencies have a role to approve or recognise FSMS and conduct assessments in relation to the relevant primary production and processing standard.

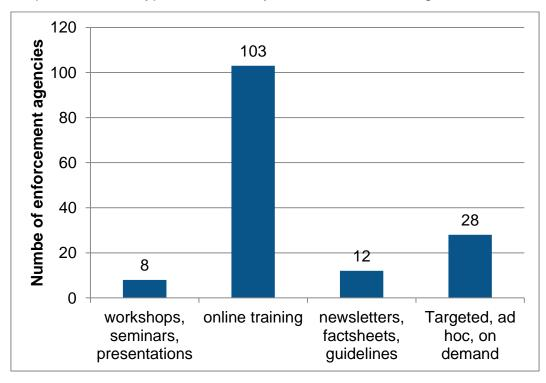
The following table summarises the information reported by enforcement agencies on the implementation of Standard 4.2.2, Standard 4.2.5 and Standard 4.2.6.

	Total number of food businesses captured by the Standard	Number of food businesses (and percentage of total food businesses) that have registered under the Food Act	Number of assessments that have been conducted in relation to the Standard	Number (and percentage of total food businesses) of food safety management statements that have been approved or recognised
Standard 4.2.2 - poultry	42	34 (81%)	28	23 (54.8%)
Standard 4.2.5 - eggs	77	74 (96.1%)	56	48 (62.3%)
Standard 4.2.6 – seed sprouts	3	2 (66.7%)	2	0

## Food safety education and training

Enforcement agencies may provide food safety education and training to assist in achieving regulatory compliance and positive food safety outcomes.

Of the 135 enforcement agencies that reported, 89.6% advised that they provided food safety education and training. Enforcement agencies reported a number of different types of food safety education and training. These can be generally categorised in to four types: workshops, seminars and presentations; online training; newsletters, factsheets and guidelines; and targeted, ad hoc, or on-demand training. The following chart gives the number of enforcement agencies that provided each type of food safety education and training.



## Key highlights of enforcement agencies

The type of highlights reported by enforcement agencies cover a broad range of topics and can be generally categorised in to the following: food safety education and awareness; staff resourcing; food monitoring; food business monitoring, compliance and enforcement; administration; food safety and nutrition related public health initiatives; and food safety recognition programs.

## Food safety education and awareness

There were 25 comments reported about food safety education and awareness. These included the provision of food safety workshops, presentations, seminars, online training, newsletters and guidance documents for food businesses and the general public, with one enforcement agency developing animated food safety videos. Food safety education and awareness topics included general food safety information, seasonal advice (such as festive food safety education), hand hygiene for the public, food allergens, food safety for temporary food vendors/market stalls, food premises fit out guidance, food labelling, and risk management.

## Staff resourcing

There were four comments regarding staff resourcing. These included an increase in staff resourcing as well as challenges with insufficient resourcing.

## **Food monitoring**

Nine comments regarding food monitoring activities included participating in Local Health Authority Analytical Committee and Department of Health food monitoring programs, as well as local government run food monitoring initiatives. These included monitoring of raw egg sauces, water activity in dried meat products, gluten in non-gluten products, as well as routine microbiological and chemical sampling of food.

### Food business monitoring, compliance and enforcement

The most common highlights concerned food business monitoring, compliance and enforcement activities (42 enforcement agencies). Highlights included increased inspection rates, improved compliance by food businesses, a greater risk-based focus on compliance activities, increased enforcement action resulting in improved compliance, developing a compliance and enforcement policy, and completing all routine compliance assessments.

#### Administration

There were 14 enforcement agencies that reported highlights on administrative matters including implementing mobile electronic inspection systems, improving internal administrative procedures, record keeping and databases, and introduction of fees.

### Food safety and nutrition related public health initiatives

Five enforcement agencies provided highlights of food safety and nutrition related public health initiatives. Initiatives included promoting healthy eating and understanding labels, healthy cooking, environmental health officer participation in a nutrition program for young people, developing a 'healthy mobile food vendors' guide', and nutrition promotion at events.

### Food safety recognition programs

There were four enforcement agencies that reported highlights about food safety recognition programs run within their jurisdiction. These included a "five star food rating inspection system", "scores on doors" programs, and commencing scoping work for the potential of a food business scoring program.

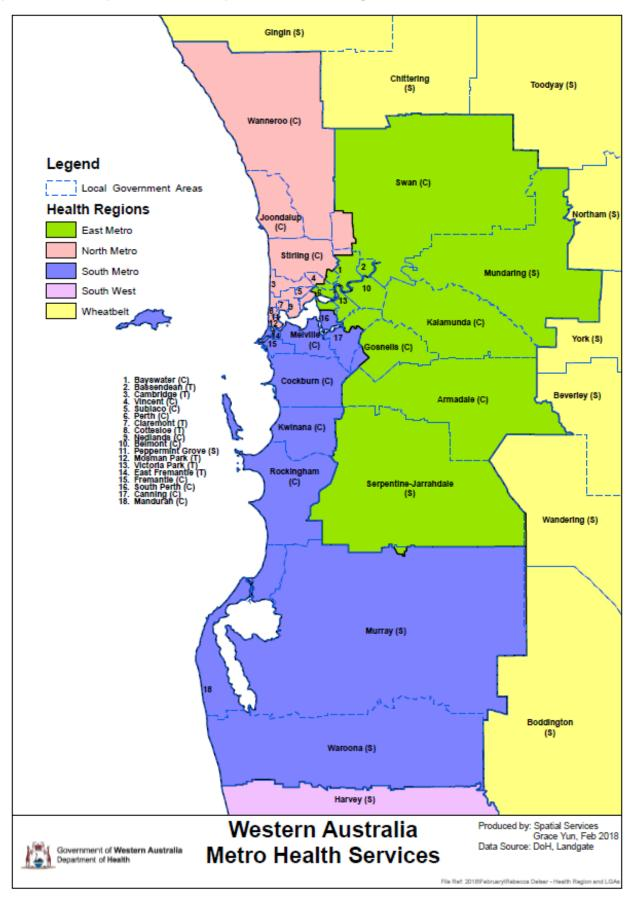
## Conclusion

This report summarises the Food Act section 121 reports from enforcement agencies for the 2017/18 reporting period. It provides insight in to the implementation of the food legislation by enforcement agencies in WA. The Department of Health uses the information reported by enforcement agencies to identify issues and provide support to assist with implementation of the food legislation in WA.

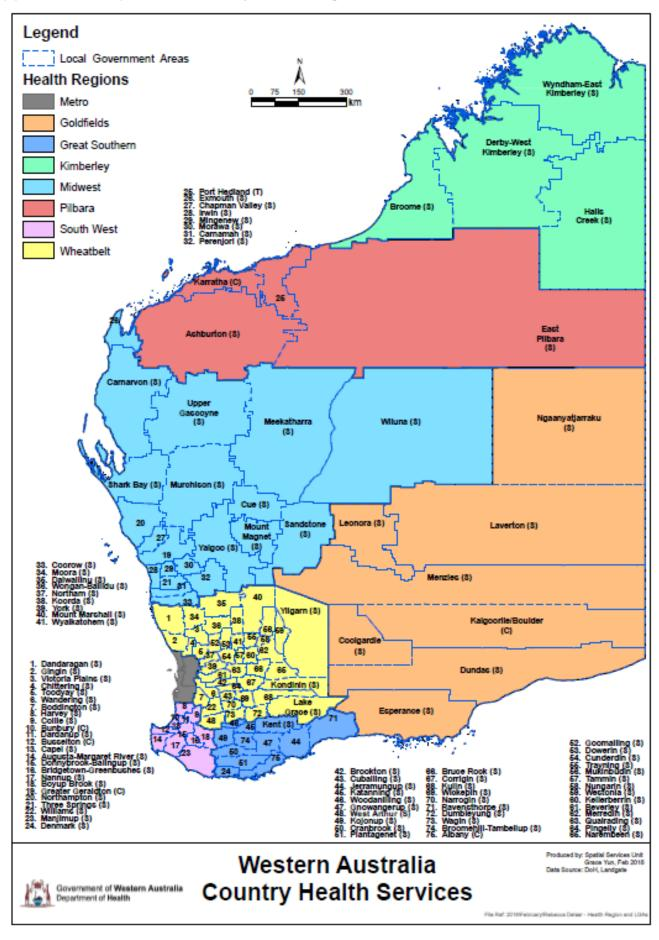
The next comprehensive report on the Food Act will include analysis of the reports from enforcement agencies of the three year period 2016/17 to 2018/19, and include detail of the food regulation activities of the Department of Health.

# **Appendices**

## Appendix 1: Map of WA metropolitan health regions



**Appendix 2: Map of WA country health regions** 



## Appendix 3: Enforcement agencies by health region

## East metropolitan

Cities of Armadale, Bayswater, Belmont, Gosnells, Kalamunda, Perth, Swan; Towns of Bassendean, Victoria Park; Shires of Mundaring, Serpentine-Jarrahdale.

#### **Goldfields**

City of Kalgoorlie-Boulder. Shires of Coolgardie, Dundas, Esperance, Laverton, Leonora, Menzies, Ngaanyatjarraku.

#### **Great Southern**

City of Albany. Shires of Broomehill-Tambellup, Cranbrook, Denmark, Gnowangerup, Jerramungup, Katanning, Kent, Kojonup, Plantagenet, Ravensthorpe, Woodanilling.

## **Kimberley**

Shires of Broome, Derby-West Kimberley, Halls Creek, Wyndham-East Kimberley.

#### Midwest

Cities of Greater Geraldton. Shires of Carnamah, Carnarvon, Chapman Valley, Coorow, Cue, Exmouth, Irwin, Meekatharra, Mingenew, Morawa, Mt Magnet, Murchison, Northampton, Perenjori, Sandstone, Shark Bay, Three Springs, Upper Gascoyne, Wiluna, Yalgoo.

## North metropolitan

Cities of Joondalup, Nedlands, Stirling, Subiaco, Vincent, Wanneroo. Towns of Cambridge, Claremont, Cottesloe, Mosman Park. Shire of Peppermint Grove.

## **Pilbara**

City of Karratha, Town of Port Hedland, Shires of Ashburton, East Pilbara.

#### South metropolitan

Cities of Canning, Cockburn, Fremantle, Mandurah, Melville, Rockingham, South Perth. Towns of East Fremantle, Kwinana. Shires of Murray, Waroona.

#### **South West**

Cities of Bunbury, Busselton, Shires of Augusta-Margaret River, Boyup Brook, Bridgetown-Greenbushes, Capel, Collie, Dardanup, Donnybrook-Balingup, Harvey, Manjimup, Nannup.

### Wheatbelt

Shires of Beverley, Boddington, Brookton, Bruce Rock, Chittering, Corrigin, Cuballing, Cunderdin, Dalwallinu, Dandaragan, Dowerin, Dumbleyung, Gingin, Goomalling, Kellerberrin, Kondinin, Koorda, Kulin, Lake Grace, Merredin, Moora, Mt Marshall, Mukinbudin, Narembeen, Narrogin, Northam, Nungarin, Pingelly, Quairading, Tammin, Toodyay, Trayning, Victoria Plains, Wagin, Wandering, West Arthur, Westonia, Wickepin, Williams, Wongan-Ballidu, Wyalkatchem, Yilgarn, York.

## **Appendix 4: Food Act Section 121 reporting questions 2017/18**

The information gathered in this section relates to your core functions under the Food Act

## Food Act authorised officers<sup>1</sup>

1.	What is the numb	er of fu	Iltime e	quivalent (F	TE) <sup>2</sup> Food Act author	orised office	rs?			
2.	What is the numb Food Act authoris			sons that as	ssist with the discha	rge of duties	of			
3.	B. What is the number of FTE <sup>2</sup> Meat Inspectors?									
	What are the qualifications of Food Act authorised officers (please specify the number of authorised officers with the following qualifications)									
4.	Environmental He	alth de	gree		Audit competencie	s				
	Other (number)		(please	e specify oth	other qualifications)					
5. Has the enforcement agency experienced recruiting difficulties during the reporting period? Yes [ No										

## Registration and assessment of food businesses

6.	jurisdiction"?								
7.	How many onsite a	ssessmen	ts <sup>4</sup> were	conducted	during this	reporting period?			
	What is the number of food businesses by risk rating?								
8.	High Mediu			n		Low			
	Very low/exempt Not do			termined		Other			
9.	What is the numbe	r of food b	usinesse	s by princi	oal type of	activity?			
Man	ufacturer/processor			Hotel/motel/guesthouse					
Reta	ailer			Pub/tavern					
Foo	d service			Canteen/kitchen					
Dist	ributor			Hospital/nursing home					
Impo	orter			Childcare	centre				
Packer				Home delivery					
Stor	age			Mobile fo	od operato	r			

<sup>&</sup>lt;sup>1</sup> The response to these questions should be in line with the guidelines on the appointment of authorised officers issued by the CEO of the Department of Health which can be viewed at <a href="http://ww2.health.wa.gov.au/Articles/A">http://ww2.health.wa.gov.au/Articles/A</a> E/CEO-approved-documents-on-food-businesses

<sup>&</sup>lt;sup>2</sup> An authorised officer working one day a week is considered to be 0.2FTE.

<sup>&</sup>lt;sup>3</sup> Include all food businesses that are registered with the enforcement agency and those exempt from registration (notified only). Do not include temporary and mobile food businesses from other jurisdictions.

<sup>&</sup>lt;sup>4</sup> The process of reviewing a food business onsite in order to confirm compliance with the Food Act, Food Regulations 2009 (WA) or the Australia New Zealand Food Standards Code.

Transport	Market Stall	
Restaurant/café	Charitable/community organisation	
Snack bar/takeaway	Temporary food premises	
Caterer	Primary processor <sup>5</sup>	
Meals-on-wheels	Not determined	
Primary producer <sup>5</sup>		

# **Food Act compliance and enforcement activities**

10.	Does the enforcement agency have a comenforcement policy in place?	npliance and	Yes No					
11.	Number of prosecutions instigated	of which: number successful						
' ' '	of which: number unsuccessful	of which: number o	ngoing					
12.	Number of seizures performed							
13.	Number of improvement notices served	of which: number complied with						
13.	of which: number not complied with	of which: number ongoing						
	Number of infringement notices served	of which: number	of which: number paid					
14.	of which: number referred to court	of which: number	withdrawn					
	of which: number ongoing							
	Number of prohibition orders served	of which: number	complied with					
15.	of which: number not complied with	of which: number	referred to SAT <sup>6</sup>					
	of which: number ongoing			•				

# Regulatory food safety auditing

16.	What is the total number of food businesses captured under Standard 3.3.1?	
17.	In relation to the response to question 16, what is the total number of food safety programs that have been verified as of 30 June 2018? <sup>7,8</sup>	
18.	In relation to the response to question 17, how many of these businesses have had at least their first regulatory food safety audit as of 30 June 2018?8	
19.	How many regulatory food safety audits were conducted between 1 July 2017 and 30 June 2018?	
20.	How many regulatory food safety audits led to compliance and enforcement action between 1 July 2017 and 30 June 2018?	

<sup>7</sup> Leading to the setting of priority classification and audit frequency as per Food Act Section 100

<sup>&</sup>lt;sup>5</sup> Primary producers and processor that are captured under Chapter 4 of the Food Standards Code

<sup>&</sup>lt;sup>6</sup> State Administrative Tribunal (SAT)

<sup>&</sup>lt;sup>8</sup> Since commencement of Part 8 of the Food Act on 23 October 2010

# Primary Production and Processing (PPP) Standards<sup>9</sup>

		Eggs	Poultry	Sprouts
21.	What is the total number of food businesses captured under Standard 4.2.2 (Poultry), Standard 4.2.5 (Eggs) and Standard 4.2.6 (Seed sprouts)?			
22.	How many of these are registered?			
23.	How many assessments have been conducted in relation to the PPP Standards?			
24.	How many food safety management statements have been approved or recognised in relation to the PPP Standards?			

# Part C

The Food Act has given enforcement agencies greater autonomy to implement food related public health initiatives in addition to their core Food Act functions. This section provides you with the opportunity to share these initiatives and to suggest future policy considerations.

25.	Does the enforcement agency provide food safety education or training?								
	If yes please specify:								
26.	Key highlights of the last 12 months								

<sup>&</sup>lt;sup>9</sup> For further information a fact sheet on the primary production and processing standards for eggs, poultry and sprouts can be viewed at <a href="http://ww2.health.wa.gov.au/Articles/N\_R/Primary-production-and-processing-standard-for-eggs-poultry-and-sprouts">http://ww2.health.wa.gov.au/Articles/N\_R/Primary-production-and-processing-standard-for-eggs-poultry-and-sprouts</a>

Appendix 5: Summary of results from enforcement agencies on Food Act activities for 1 July 2017 to 30 June 2018

	sed Officers lestion	East metro	Goldfields	Great Southern	Kimberley	Midwest	North metro	Pilbara	South metro	South West	Wheatbelt	Department of Health	TOTAL
Number of enforcer reported	nent agencies that	11	7	10	4	21	11	4	11	12	43	1	135
Number of FTE Foo	Number of FTE Food Act authorised officers		8	9.58	11	9.75	57.85	11	59.7	31.25	23.89	5.4	291.72
Number of FTE persons that assist with the discharge of duties of Food Act authorised officers		15.2	2	5.81	0.2	5.49	6.9	1	5.4	2.7	4.15	0	48.85
Number of FTE auti	norised officers - meat	0.5	0	0.16	2	4.14	0	0	0	4.4	4.85	3	19.05
	Environmental Health degree	78	6	16	11	14	60	9	63	31	32	5	325
Qualifications of authorised officers	Audit competencies	15	2	4	0	1	4.2	3	9	2	6.04	1	47.24
	Other	2	4	4	0	12	3	2	3	7	15	1	53
Number of enforcement agencies that experienced recruiting difficulties		1	1	1	2	1	1	1	2	0	4	0	14

Registration	on and assessment of food businesses  Question	East metro	Goldfields	Great Southern	Kimberley	Midwest	North metro	Pilbara	South metro	South West	Wheatbelt	Department of Health	TOTAL
Number of er	nforcement agencies that	11	7	10	4	21	11	4	11	12	43	1	135
Total numbe	r of food businesses	6074	603	698	711	797	4759	586	5577	2808	1027	349	23 989
Number of a	ssessments conducted	9663	1297	897	431	924	6800	706	7695	2088	931	208	31 640
	High	574	127	90	48	88	419	46	897	151	50	171	2661
Number of	Medium	3427	247	459	416	492	2957	339	2680	1284	626	177	13 104
food businesses	Low	1101	112	149	76	194	867	106	1141	692	211	1	4650
by risk	Very low/exempt	663	109	61	116	24	481	95	620	668	144	0	2981
rating	Not determined	13	0	30	0	0	39	0	0	2	7	0	91
	Other	13	20	2	0	0	0	0	315	1	2	0	353
	Manufacturer/processor	313	35	28	11	38	284	1	381	474	116	0	1681
	Hotel/motel/guest house	99	22	56	43	49	21	27	46	122	104	2	591
	Retailer	492	79	60	106	99	669	23	753	370	120	2	2773
Number of food	Pub/tavern	70	28	19	16	35	75	14	84	62	71	0	474
businesses	Food service	31	18	5	27	4	146	64	109	43	23	0	470
by principal	Canteen/kitchen	281	62	38	48	96	292	56	244	140	76	0	1333
type of activity	Distributor	54	10	7	4	12	38	2	61	19	5	0	212
,	Hospital/nursing home	55	8	13	10	6	95	5	85	21	17	83	398
	Importer	6	0	0	3	0	1	2	22	1	1	0	36
	Childcare centre	322	26	14	15	17	256	7	386	73	18	0	1134

Registrati	on and assessment of food businesses  Question	East metro	Goldfields	Great Southern	Kimberley	Midwest	North metro	Pilbara	South metro	South West	Wheatbelt	Department of Health	TOTAL
Number of e reported	nforcement agencies that	11	7	10	4	21	11	4	11	12	43	1	135
	Packer	9	1	0	0	0	4	0	41	9	1	0	65
	Home delivery	144	0	4	3	1	3	0	1	12	1	0	169
	Storage	53	1	0	2	1	30	0	73	30	1	0	191
	Mobile food operator	309	36	31	55	55	207	19	208	143	48	1	1112
	Transport	15	6	1	2	0	1	2	2	9	1	3	42
	Market stall	252	53	71	31	19	377	1	206	157	39	0	1206
Number of food	Restaurant/cafe	949	72	142	90	128	1183	60	1349	431	156	17	4577
businesses by principal	Charitable/community organisation	119	35	57	37	12	108	61	193	367	75	0	1064
type of activity	Snack bar/takeaway	1015	86	38	47	103	790	26	834	205	91	4	3239
activity	Temporary food premises	1990	0	4	109	148	49	19	574	56	39	1	2989
	Caterer	80	10	14	5	8	119	7	61	73	31	0	408
	Primary processor	25	11	13	0	9	5	0	34	35	20	69	221
	Meal-on-wheels	2	7	3	6	0	2	0	5	4	2	0	31
	Not determined	785	0	48	113	1	380	0	139	21	4	0	1491
	Primary producer	43	11	12	0	21	4	1	12	39	23	167	333

Compliance a	Compliance and enforcement activities  Question		Goldfields	Great Southern	Kimberley	Midwest	North metro	Pilbara	South metro	South West	Wheatbelt	Department of Health	TOTAL
Number of enforcement	prcement agencies that	11	7	10	4	21	11	4	11	12	43	1	135
	Compliance and enforcement policy in place (number of enforcement agencies)		3	5	3	2	6	1	4	5	9	1	46
	number instigated	12	0	0	0	0	3	0	8	0	4	0	27
Prosecutions	number successful	6	0	0	0	0	1	0	4	0	2	0	13
	number unsuccessful	0	0	0	0	0	0	0	0	0	0	0	0
	number ongoing	6	0	0	0	0	2	0	6	0	3	0	17
Seizure powers	Seizure powers performed		0	0	0	0	1	0	0	4	1	0	7
	number served	751	18	5	0	24	115	20	160	18	35	91	1237
Improvement	number complied with	514	9	2	0	16	110	19	138	15	25	51	899
notices	number not complied with	230	4	0	0	2	6	1	7	0	2	0	252
	number ongoing	226	9	3	0	8	10	1	10	3	17	40	327
	served	183	6	2	1	1	53	4	111	3	5	16	385
	paid	126	5	0	0	1	35	4	85	3	5	11	275
Infringement notices	referred to court	2	0	0	0	0	1	0	2	0	0	0	5
11000	withdrawn	19	1	1	0	0	3	0	9	0	0	1	34
	number ongoing	35	0	1	1	0	5	0	14	0	0	4	60

Prohibition orders	number served	24	0	0	0	0	3	1	3	2	0	1	34
	number complied with	22	0	0	0	0	2	1	3	1	0	0	29
	number not complied with	1	0	0	0	0	0	0	0	0	0	0	1
Gradio	number referred to SAT	0	0	0	0	0	0	0	0	0	0	0	0
	number ongoing	0	0	0	0	0	1	0	0	1	0	1	3

Regulatory food safety auditing  Question	East metro	Goldfields	Great Southern	Kimberley	Midwest	North metro	Pilbara	South metro	South West	Wheatbelt	Department of Health	TOTAL
Number of enforcement agencies that reported	11	7	10	4	21	11	4	11	12	43	1	135
Total number of food businesses captured under Standard 3.3.1	238	36	45	20	14	206	15	217	41	40	83	955
Total number of food safety programs verified	203	11	47	17	13	201	12	190	37	15	52	798
Number of food businesses that have had a regulatory food safety audit	158	11	44	17	11	195	12	180	14	24	23	689
Number of regulatory food safety audits during 2017/18	274	12	51	25	11	206	12	257	58	22	35	963
Number of regulatory food safety audits that led to enforcement action	4	0	5	0	0	0	2	18	10	1	3	43

Primary production and processing standards  Question		East metro	Goldfields	Great Southern	Kimberley	Midwest	North metro	Pilbara	South metro	South West	Wheatbelt	Department of Health	TOTAL
Number of enforce reported	cement agencies that	11	7	10	4	21	11	4	11	12	43	1	135
	Number of food businesses	11	4	4	0	1	1	0	12	23	21	0	77
Standard 4.2.5	Number registered	11	4	4	0	1	0	0	12	22	20	0	74
<ul><li>eggs and egg product</li></ul>	Number of assessments	9	7	2	0	0	0	0	11	10	17	0	56
	Number of FSMS recognised	8	0	1	0	1	0	0	9	15	14	0	48
	Number of food businesses	18	0	2	0	0	8	0	3	6	5	0	42
Standard 4.2.2	Number registered	13	0	2	0	0	8	0	3	5	3	0	34
<ul><li>poultry meat</li></ul>	Number of assessments	9	0	1	0	0	11	0	3	3	1	0	28
	Number of FSMS recognised	13	0	1	0	0	0	0	3	5	1	0	23
	Number of food businesses	1	0	0	0	0	1	0	0	0	1	0	3
Standard 4.2.6	Number registered	1	0	0	0	0	0	0	0	0	1	0	2
<ul><li>seed sprouts</li></ul>	Number of assessments	1	0	0	0	0	0	0	0	0	1	0	2
	Number of FSMS recognised	0	0	0	0	0	0	0	0	0	0	0	0

Highlights of enforcement agency activities  Question		East metro	Goldfields	Great Southern	Kimberley	Midwest	North metro	Pilbara	South metro	South West	Wheatbelt	Department of Health	TOTAL
Number of enf	orcement agencies that	11	7	10	4	21	11	4	11	12	43	1	135
	Number of enforcement agencies that provide food safety education or training		6	8	4	17	11	4	10	12	37	1	121
Food safety	Workshops/seminars/ presentations	3	1	1	0	0	1	0	0	1	0	1	8
training or education	Online training	11	5	3	3	13	11	4	8	11	34	0	103
provided (number of	Newsletters/fact sheets/guidelines	4	0	0	0	1	3	0	1	1	2	0	12
enforcement agencies)	Targeted/ad hoc/on demand training	2	1	5	2	6	2	1	2	2	4	1	28
	Food safety education and awareness	1	2	2	0	1	3	1	1	1	12	1	25
Key	Staff resourcing	0	0	2	0	0	0	0	0	0	2	0	4
highlights	Monitoring programs	2	1	0	0	0	1	0	3	1	0	1	9
(number of enforcement agencies that	Food business monitoring/ compliance/enforcement	5	2	3	0	9	4	2	3	4	9	1	42
provided	Administration	2	1	0	0	1	2	2	1	3	2	0	14
comment on each topic)	Nutrition related public health initiatives	1	0	1	0	0	1	0	1	1	0	0	5
	Food safety recognition programs	0	0	0	0	1	1	0	2	0	0	0	4

This document can be made available in alternative formats on request for a person with disability.
© Department of Health 2019
Copyright to this material is vested in the State of Western Australia unless otherwise indicated. Apart from any fair dealing for the purposes of private study, research, criticism or review, as permitted under the provisions of the <i>Copyright Act 1968</i> , no part may be reproduced or re-used for any purposes whatsoever without written permission of the State of Western Australia.